

RobustLine damper actuator for adjusting dampers in industrial plants and in technical building installations

- Air damper size up to approx. 4 m²
- Torque motor 20 Nm
- · Nominal voltage AC 230 V
- Control Open-close, 3-point
- Optimum protection against corrosion and chemical influences, UV radiation, damp and condensation (for use in ambient temperatures up to –40°C, there is a separate actuator available with built-in heater ex works)



Technical data

	lectri	1	
_	PCTT	ıca	ата

Nominal voltage	AC 230 V
Nominal voltage frequency	50/60 Hz
Nominal voltage range	AC 85264 V
Power consumption in operation	2.5 W
Power consumption in rest position	0.6 W
Power consumption for wire sizing	6 VA
Connection supply / control	Cable 1 m, 3 x 0.75 mm ² (halogen-free)
Parallel operation	Yes (note the performance data)
Torque motor	20 Nm
Direction of motion motor	selectable with switch 0 (ccw rotation) / 1 (cw

Functional data

Direction of motion motor	selectable with switch 0 (ccw rotation) / 1 (cw	
	rotation)	
Manual override	with push-button, can be locked	
Angle of rotation	Max. 95°	
Angle of rotation note	can be limited on both sides with adjustable	
	mechanical end stops	
Running time motor	150 s / 90°	
Sound power level, motor	45 dB(A)	
Mechanical interface	Universal spindle clamp 1420 mm	
Position indication	Mechanically, pluggable	
Protection class IEC/EN	II reinforced insulation	
Degree of protection IEC/EN	IP66/67	
Degree of protection NEMA/UL	NEMA 4, UL Enclosure Type 4	
EMC	CE according to 2014/30/EU	
Low voltage directive	CE according to 2014/35/EU	
Certification IEC/EN	IEC/EN 60730-1 and IEC/EN 60730-2-14	
Certification UL	cULus according to UL60730-1A, UL60730-2-	
	14 and CAN/CSA E60730-1:02	
Mode of operation	Type 1	
Rated impulse voltage supply / control	2.5 kV	
Control pollution degree	4	
Ambient temperature	-3050 °C	
Ambient temperature note	-4050°C for actuator with integrated heating	
Non-operating temperature	-4080 °C	

Safety

٧V	eı	g	n	τ

Safety notes



• The device must not be used outside the specified field of application, especially not in aircraft or in any other airborne means of transport.

100% r.H.

2.1 kg

Maintenance-free

Caution: Power supply voltage!

Ambient humidity

Maintenance

Weight

- Only authorised specialists may carry out installation. All applicable legal or institutional installation regulations must be complied during installation.
- Junction boxes must at least correspond with enclosure IP degree of protection!
- The cover of the protective housing may be opened for adjustment and servicing.
 When it is closed afterwards, the housing must seal tight (see installation instructions).



Safety notes

- The device may only be opened at the manufacturer's site. It does not contain any parts that can be replaced or repaired by the user.
- · Cables must not be removed from the device.
- To calculate the torque required, the specifications supplied by the damper manufacturers concerning the cross-section, the design, the installation site and the ventilation conditions must be observed.
- The device contains electrical and electronic components and must not be disposed
 of as household refuse. All locally valid regulations and requirements must be
 observed.
- The information on chemical resistance refers to laboratory tests with raw materials and finished products and to trials in the field in the areas of application indicated.
- The materials used may be subjected to external influences (temperature, pressure, constructional fixture, effect of chemical substances, etc.), which cannot be simulated in laboratory tests or field trials.
- The information regarding areas of application and resistance can therefore only serve as a guideline. In case of doubt, we definitely recommend that you carry out a test. This information does not imply any legal entitlement. Belimo will not be held liable and will provide no warranty. The chemical or mechanical resistance of the materials used is not alone sufficient for judging the suitability of a product. Regulations pertaining to combustible liquids such as solvents etc. must be taken into account with special reference to explosion protection.
- When used under high UV loads, e.g. extreme sunlight, the use of flexible metallic or equivalent cable conduits is recommended.

Product features

Fields of application

The actuator is particularly suitable for utilisation in outdoor applications and is protected against the following weather conditions:

- Wood drying
- Animal breeding
- Food processing
- Agricultural
- Swimming baths / bathrooms
- Rooftop ventilation plant rooms
- General outdoor applications
- Changing atmosphere
- Laboratories

Resistances

Noxious gas test EN 60068-2-60 (Fraunhofer Institut ICT / DE) Salt fog spray test EN 60068-2-52 (Fraunhofer Institut ICT / DE) Ammoniac test DIN 50916-2 (Fraunhofer Institut ICT / DE) Climate test IEC60068-2-30 (Trikon Solutions AG / CH)

Disinfectant (animals) (Trikon Solutions AG / CH)

UV Test (Solar radiation at ground level) EN 60068-2-5, EN 60068-2-63 (Quinel / Zug CH)

Used materials

Actuator housing polypropylene (PP)

Cable glands / hollow shaft polyamide (PA)

Connecting cable FRNC

Clamp / screws in general Steel 1.4404

Seals EPDM

Form fit insert aluminium anodised

Simple direct mounting

Simple direct mounting on the damper spindle with an universal spindle clamp, supplied with an anti-rotation device to prevent the actuator from rotating.

Manual override

Manual override with push-button possible (the gear is disengaged for as long as the button is pressed or remains locked).

Adjustable angle of rotation

Adjustable angle of rotation with mechanical end stops. Standard setting 0 ... 90°. The housing cover must be removed to set the angle of rotation.

High functional reliability

The actuator is overload protected, requires no limit switches and automatically stops when the end stop is reached.



Accessories

Description **Type** Auxiliary switch, add-on, 2 x SPDT, grey S2A GR **Electrical accessories** Feedback potentiometer 140 Ohm, add-on P140A Feedback potentiometer 200 Ohm, add-on P200A Feedback potentiometer 500 Ohm, add-on P500A Feedback potentiometer 1 kOhm, add-on P1000A Feedback potentiometer 2.8 kOhm, add-on P2800A Feedback potentiometer 5 kOhm, add-on P5000A Feedback potentiometer 10 kOhm, add-on P10000A

Electrical installation

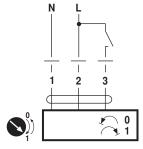


Notes

- · Caution: Power supply voltage!
- Parallel connection of other actuators possible. Observe the performance data.

Wiring diagrams

AC 230 V, open-close



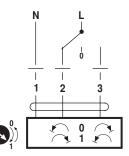
Cable colours:

1 = blue

2 = brown

3 = white

AC 230 V, 3-point



Cable colours:

1 = blue

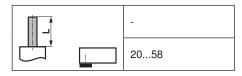
2 = brown

3 = white



Dimensions [mm]

Spindle length



Clamping range

<u>OI</u>	_	<u>♦</u> 1	
1420	1014	1420	

Dimensional drawings

